Name of the Company- Ritesh International Limited

Scrip Code, Name of the Scrip	p, Class of security: 519097		
Quarter Er nded (31.03.20	114		
Partly paid-up Shares:-	No. of Partly paid up shares	As a % of Total No of partly paid up shares	As a % of Total no of Shares of the company
Held by Promoter/ Promoters Group	NIL .	NIL	NIL .
Held By Public	NIL	NIL	NIL
Total	NIL	NIL	NIL
Qutstanding Convertible Securities	No of Outstanding Securities	As a % of Total No of outstanding Convertible Securities	As a % of Total No of Shares of the company, assuming full conversion of the convertible securities
Held by Promoter/ Promoters Group	NIL	NIL	NIL
Held By Public	NIL	NIL	NIL
tal	NIL.	NIL	NIL
Warrants	No of Warrants	As a % of Total no of Warrants	As a % of Total no of Shares of the company, assuming full conversion of warrants
Held by Promoter/ Promoters Group	NIL .	NIL	NIL
Held By Public	NIL	NIL	NIL
Total	NIL	NIL	NIL
Total Paid up Capital of the company assuming full conversion of warrants and convertible securities	85,52,822 Equity Shares of Rs. 16	each fully paid up aggregating to Rs. 8,55,	28,220

-	
Sr.No	Notes
_	
2	
က	
4	
5	J.V.
9	
2	
œ	
6	

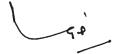
(I)©(i) Statement showing holding of securities(including shares, warrants, convertible securities) of persons (together with PAC) belonging to the category "Public" and holding more than 1% of the total number of shares

Sr. No.	Name of the shareholder	Number of shares	Shares as a percentage of total number of shares {i.e., Grand Total (A)+(B)+(C) indicated in Statement at para (I)(a) above}	Detail of	Warrants			Total Shares (including underlying shares assuming full conversion of warrants and convertible securities) as a % of diluted share capital
(I)	(II)	(III)	(IV)	Number of warrants held	total number of	convertibl	% w.r.t total number of convertiblesec urities of the same class	
1	Brisk Securities Ltd	172150	2.01					
2	Mackertich Consultancy Services Private Limited	97028	1.13					
	Total	269178	3.15					
TOTAL								

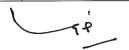


(I)©(ii) Statement showing holding of securities(including shares, warrants, convertible securities) of persons (together with PAC) belonging to the category "Public" and holding more than 5% of the total number of shares

Sr. No.	Name of the shareholder	Number of shares	Shares as a percentage of total number of shares (i.e., Grand Total (A)+(B)+(C) indicated in Statement at para (I)(a)		Varrants	Detail of conve		underlying shares assuming full conversion of warrants and convertible securities) as a % of
(I)	(II)	(III)	(IV)	Number of warrants held	As a % total number of warrants of the	Number of convertible securities held	% w.r.t total number of convertiblesecu rities of the same class	
	NIL							



								_	
				1					
					Statement Showing	Shareholding Pattern			
				Table(I)(a)					
Category	Category of								
code (I)	Shareholder (II)	Number of	Total number	Number of shares	Total shareholdi	ng as a percentage of total number of shares	Shares Pledged or otherwise e	ncumbered	
		Shureholders (III)	of shares (IV)	held in dematerialized form					
(4)				(V)	As a Percentage	As a percentage of (A+B+C) (VII)	Number of shares (VIII)	As a percentage	
(A)	Shareholding of Promoter and Promoter Group ²			l i	of(A+B)I	y pacing or (as bos)	,	(IX)=(VIII)/(IV)*1	
				!!!	(VI)			90	
		1							
1	Indian								
	Individuals/ Hindu Undivided Family	8	4072379	4072379	47.61	47.61	0	0.00	
(b)	Central Government/ State Government(s)			1	0.00	0.00			
(c)	Bodies Corporate Financial Institutions/ Banks			1	0.00	0.00			
(c)	Any Others(Specify)				0.00	0.00			
(e-i)					0.00	0.00			
(e-ii)					0.00	0.00			
	6-b T-4-1/4)/f)		4072272	4074474	47.71	A7 54	0	0.00	
	Sub Total(A)(1)	8	4072379	4072379	47.61	47.61			
2	Foreign								
а	Individuals (Non-Residents Individuals/								
	Foreign Individuals)		0		0.00	0.00		+	
ь	Bodies Corporate		0		0.00	0.00			
d d	Institutions Any Others(Specify)		0		0.00	0.00			
d∗i	Any Others(opecity)				0.00	0.00			
d-ii					0.00	0.00			
	Sub Total(A)(2)	0	0	0	0.00	0.00	0	0.00	
	Total Shareholding of Promoter and Promoter Group (A)=	8	4072379	4072379	47.61	47.61	0.00	0.00	
	(A)(1)+(A)(2)	- *	40/23/5	40/23/9	47.01	1.02			
(B)	Public shareholding								
1	Institutions								
(9)	Mutual Funds/ UTI	. 3	5100	0	0.06	0.06	0	0.00	
_	Financial Institutions Banks	3		0	0.01	0.01			
(-)	Central Government/ State Government(s) Venture Capital Funds	0		0	0.00	0.00	<u> </u>	+	
(d) (e)	Insurance Companies	0		0	0.00	0.00			
(0)	Foreign Institutional Investors	1 8		0	0.00	0.00			
(g)	Foreign Venture Capital Investors	0		0	0.00	0.00			
(h)	Any Other (specify)	0		0	0.00	0.00			
(h-i)									
(h-ii)									
			1					-	
<u> </u>	Sub-Total (B)(1)	-	6700		0,07	0.07	NA.	NA	
	OMF-IOM (D)(L)	·	5700	0	0,07	0.07			
B 2	Non-institutions			1					
(a)	Bodies Corporate	91	593420	254720	6.94	6.94			
(b)	Individuals -							+	
,	i. Individual shareholders holding nominal share capital up to Rs 1 lakh	9713	3286983	1142597	38.43	38.43			
П П	ii. Individual shareholders holding nominal share capital in excess of		3480983	1142397	30.43	26.43			
-	Rs. 1 lakh.	15	399396	276496	4.67	4.67		1	
(c)	Any Other (specify)-NRI	330		18785	1.86	1.86			
(e-i)	clearing House /Public Trust	(0	0.00	0.00			
(e-ii)	Corporate Bodies		0	0	0.00	0.00			
(c-iii)	Hindu Undivided Family	42		33664	0.39	0.39			
(e-iv)	clearing members			1805	0.02	0.02	NA.	NA.	
-	Sub-Total (B)(2)	1020	4474743	1728067	52.32	52.32	NA.	INA.	
(B)	Total Public Shareholding (B)= (B)(1)+(B)(2)	1020	7 4480443	1728067	52.39	52.39		0.00	
(2)	• • • • • • • • • • • • • • • • • • • •	1	1						
	TOTAL (A)+(B)	1021:	5 8552822	5800446	100.00	100.00	NIL	NII.	
(C)	Shares held by Custodians and against which Depository Receipt				0.00	0.00	0		
	have been issued	+'	0	- 0	9.00	0.00	0		
1 .	·		1						
h	GRAND TOTAL (A)+(B)+(C)	1021	5 8552822	5800446	100.00	190.00	NIL	NIL	
		+	+	+			-	+	
1	The state of the s		1		1	- F	1	_1	



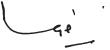
(I)(b) Statement showing Shareholding of persons belonging to the category "Promoter and Promoter Group"

r. No.(I	Name of the shareholder (II)	Number of shares (III)	As a % of grand total (A) +(B) +(C) (IV)	Numbe r (V)	encumber	As a % of grand total (A)+(B)+	Number of warrant	As a % total number of warrants of the same	Details of co securit Number of convertibl e securities held (X)	As a % total	shares(inclu ding underlying shares assuming full
						(I)(a)	(- ===)	class		same	and
1	Rajiv Arora	2251510	26.32								
2	Rajiv Arora(HUF)	602563	7.05								
3	Anita Arora	184339	2.16								
4	Ritesh Arora	439309	5.14								
5	Rijul Arora	311007	3.64								
6	Roopika Arora	225800	2.64								
7	Sakshi Arora	27617	0.32								
8	Bharti Bhushan Jindal	30234	0.35								
	TOTAL	4072379	47.61	0	0.00	0.00				•	



(I)(d) Statement showing details of locked-in shares

Sr. No.	Name of the shareholder	Number of locked-in shares	Locked-in shares as a percentage of total number of shares {i.e., Grand Total
			(A)+(B)+(C) indicated in Statement at para (I)(a) above}
1	NIL	0	0.00
3		0	0.00
4		0	0.00
5		0	0.00
6			0.00
7			0.00
	TOTAL	0	0.00



(II)(a) Statement showing details of Depository Receipts (DRs)

Sr. No.	Type of outstanding DR (ADRs, GDRs, SDRs, etc.)	Number of outstanding DRs	Number of shares underlying outstanding DRs	Shares underlying outstanding DRs as a percentage of total number of shares {i.e., Grand Total (A)+(B)+(C) indicated in Statement at para (I)(a) above}
1	NIL			0.00
2				0.00
3				0.00
4				0.00
_ 5				0.00
6				0.00
7				0.00
8				0.00
9				0.00
TOTAL		0	0	0.00

(e.p.

(II)(b) Statement showing Holding of Depository Receipts (DRs), where underlying shares are in excess of 1% of the total number of shares

Sr. No.	Name of the DR Holder	Type of outstanding DR (ADRs, GDRs, SDRs, etc.)	underlying outstanding	Shares underlying outstanding DRs as a percentage of total number of shares {i.e., Grand Total (A)+(B)+(C) indicated in Statement at para (I)(a) above}
1	NIL			
2				
3				
4				
5				
6				
7				
8				
9				
TOTAL			0	

